

## SMT processing increase tin content partly

## **Innovative solutions**

### **Automatic SMT solder Wire Preform Feeder**

----solder plate moulding, innovative feeding integrated Feeder



Miniaturization of electronics gradually, how to weld the tiny electronic parts on PCB intact, have no missing solder and short beat the SMT engineers' brains out. The bigger challenge is that these are not the only parts that need welding, because of the technique limits and consideration of cost, some parts can't be minimized yet( such as: most connector, USB plug, battery, coil, large capacitor...). Therefore, largely small electronic parts will be crowded into one board.






Since bigger parts require more solder to be printed on the solder joint, to ensures the reliability of the solder.

small parts require more precise and fine solder paste control, otherwise, it is easy to cause the problems of soldering short or empty soldering.

But the solder paste (Volume) generally decided by the thickness of stencil and aperture, but the thickness of same stencil is basically the same, the thickness of stencil which is suitable for small parts won't suitable for bigger parts. The rest can only be controlled by the aperture, aperture can not solve this problem also, it seems to be your problem.

At present in the general practice of the electronic industry is to make stencil paste volume condescend to small parts, and then use different methods to increase local paste volume, as compared to small amount of solder volume bigger solder volume was more difficult to control.








#### **1** Increase solder volume manually





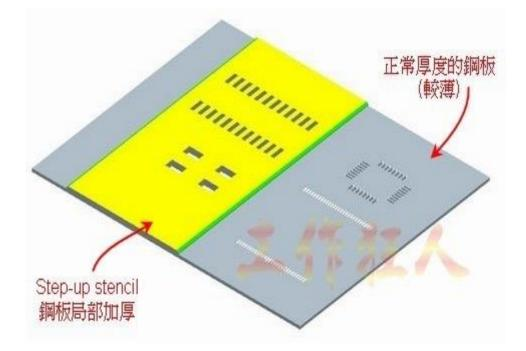


2, Automatic spot-welder add solder volume





#### 3, Adopted ladder stencil for improvement



#### Advantages:

UP can overcome the unfairness for the leads of parts

DOWN is able to control the short for the leads of parts

**Disadvantages:** 

**Ostencil cost rise 20%~30%** 


**C**Hard to make DOWN stencil

**C**Solder volume is limited

**C** he thickness can only increase about 0.12



#### 4, Adopted Solder preforms






www.smthelp.com

**High cost** 




#### Innovative solder added solution





Pressed the lead-free/lead tin wire into plate through the central of feeder then cut(0603, 0805, customized size) and transfer to the mounter to draw seat via the front area of feeder, using existing mounter to achieve the component –like mounting





Tin wire

solder plate

SMT




## Features

- O 0.25 sec/grain, high efficient
- O Pure electric, Precision cam group, low noise
- O Width : 36mm, small volume, light weight
- O Auto&Manually mode, Electronic screen
- O Customized any brand mounter and type
- **O** Customized solder plate size
- O Corresponding to any brand solder wire











- O Apply to any occasion with particular needs for solder shape and quality
- O Collocation use with solder, improving metal content, enhance solder joint
- O Reduce splash and residual of flux efficient
- O Make sure high consistency of soldering
- **O** Flux in solder paste surface, avoid gluing flux manually
- O Reduce labor cost and quality stability caused by artificial factor
- O Good solderability, no-clean, environmental, convenient








A manufacturer who mainly produce H's network card series products. There is USB head in 90% network card now, at the request of H, in need of mounting 0805 preformed solder in USB's head to increase the intensity of soldering. As shown below



mount solder plate



after-reflow solder joint formation

manufacturer use FUJI series Mounter equip with Automatic solder wire preform Feeder. Reducing the solder added cost, and exceed expectations.



Accord to solder added capacity 10K/day(PCB totals), 20K/day(paste totals), 25days each month (500,000Chip/M)

Cost Analysis			
Item	Solder Chip	Solder Wire	
Price	<b>\$0.05/</b> Chip	<b>\$0.001/</b> Chip	
consumption/month	<b>500,000</b> Chip	<b>500,000</b> Chip	
Preform Feeder	0	<b>\$1000</b> /Month	
Cost/ Month	\$25000	\$1500	
Saving/ Month	\$23500		

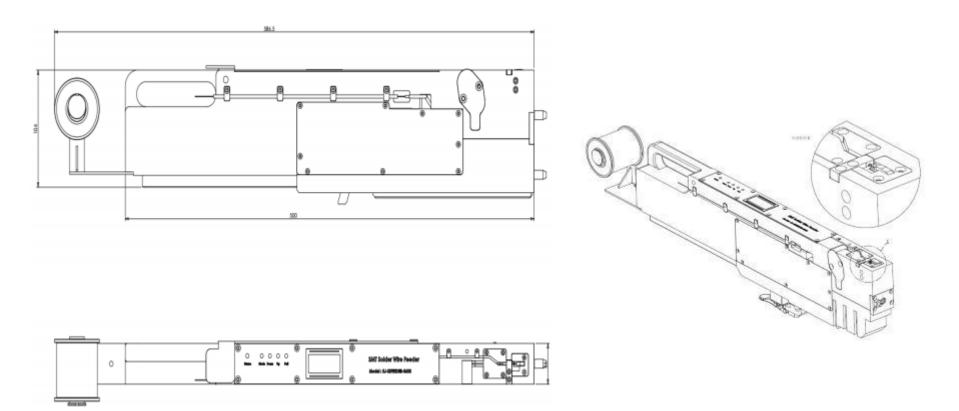
Compare to preformed solder, save cost: 94%

# ROI < 12 Months





#### **Feeder views**



S-SWPF-XXXX	weight	size
	3.5 kg	(L) 500× (₩) 36× (H) 100 mm 🔆



## Welcome inquiry

- 1,Please visit : <u>www.smthelp.com</u>
- 2, Find us more: <a href="https://www.facebook.com/autoinsertion">https://www.facebook.com/autoinsertion</a>
- 3, Know more our team: <u>https://cn.linkedin.com/in/smtsupplier</u>
- 4, Welcome to our factory in Shenzhen China
- 5, Google: Auto+Insertion
- 6, Looking forward to your email: jasonwu@smthelp.com

